

FLOORPLAN OPTIONS

We personalise our floorplans. Talk to us about our huge range of ready-to-go design options.

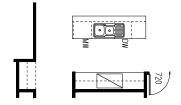
Facades available:	
Lachlan, Barrington, Flind	ders
Cooper, Nepean	
Overall home width	14.51m
Overall home length	22.31m

Residence	223.7m ²	24.1sq
Garage	36.3m ²	3.9sq
Porch	7.1m ²	0.8sq
Alfresco	16.4m ²	1.8sq
Total	283.5m ²	30.5sq

Listed details based on Lachlan facade floorplan (illustrated)

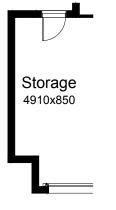
OPTION K1

Provide Kitchen upgrade 1no. laminated MW provision with pot drawer below in lieu of 600mm base cabinet and 1no. open shelf above Ref. space.



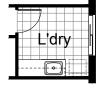
OPTION G1

Provide extension to Garage to create additional Storage area. Increases area by 4.58m². Increases width by 850mm.



OPTION LD1

Provide Laundry upgrade with additional laminated insert trough, 2no. 800mm base cupboards and 2no. 800mm overhead cupboards with additional tiled splash back and bench top to suit.



OPTION G2

Provide extension to Garage to create Workshop area including additional window to suit.
Increases width by 2400mm.
Increases area by 13.51m².



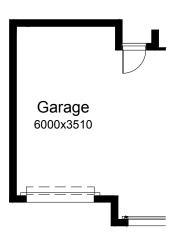
OPTION ENS1

Provide Ensuite upgrade by deleting site built plaster lined WIL and extend Ensuite length to suit. Provide additional wall to wall tiled shower base, 1no. 1782mm wide vanity unit and plaster lined Linen cupboard with 1no. 820mm flush panel hinged door and 450mm deep shelves to suit.



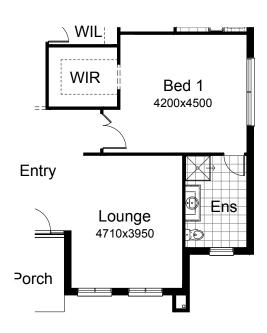
OPTION G3

Provide triple car Garage including additional roller door to front. Increases area by 23.61m². Increases width by 3600mm.



OPTION IP1

Relocate Ensuite with WIR and provide additional hanging rail and shelf to WIR.



OPTION IP2

Provide Jetmaster SL-350 gas fireplace, 400mm off floor level in a 1400mm x 420mm boxed out plaster wall with a 4 sided black fascia to Family room rear wall including additional 2no. 2057mm x 1450mm aluminium sliding windows in lieu of standard 2no. 2057mm x 1810mm windows.

